The Security Integrated System Based on Wireless Access Protocol for Industrial Applications with SMS Alert System using GSM Modem

Vidadala Srija

Abstract—Security is primary concern for everyone. The objective of this project is to design a security alarm system that can monitor an industry with 4 different sensors. The project depends upon AT89S52 micro controller. This micro controller provides all the functionality. A maximum of 4 sensors can be connected to the buzzer. A power supply voltage of +5 V DC is applied for each sensor. When sensor is activated then we get sound through siren. The uniquess of this project is it sends a caution message to four mobile numbers by using GSM modem. This numbers can be stored in EEPROM. This 4 mobile numbers can changed at any time by using 4*3 keypad. This project uses regulated 5V, 750mA power supply.7805 three terminal voltage regulators is used for voltage regulation. Bridge wave rectifier is used to rectify the A.C output of secondary of 230/18V step-down transformer.

Index Terms- SMS Alert System using GSM Modem, IR sensor, LDR sensor

I. INTRODUCTION

Industrial safety and security includes security and health of employees in a company venture, supervisors develop a focus on safety that include components such as: management leadership as well as dedication, security development and so on.

This paper presents the Security Integrated System Based on Wireless Access Protocol for Industrial Applications with SMS Alert System using GSM Modem. The objective of this project is to design a security alarm system that can monitor an industry with 4 different sensors. When the sensor is activated then we get sound through siren. The uniquess of this project is it sends a caution message to four mobile numbers by using GSM modem. This numbers can be stored in EEPROM. This 4 mobile numbers can changed at any time by using 4*3 keypad.

The rest of the paper discussed as follows. The below section2 describes about some previous security systems Section3 describes about overview of proposed system and various blocks present in proposed system. Section4 describes about working and results of proposed system. Section5 concludes the paper with an idea to implement the same as a real time project.

II. AN OVERVIEW OF SOME PREVIOUS IRRIGATION SYSTEM

GSM Based Industrial Security System [1] presents user friendly and low cost home and industrial automation and security systems. It includes home automation design with wireless networks. A simple system to improve the standards is developed. It is a real time monitor able system developed with simple hardware which simplifies the possibility of error free security system. This system easily implements with maximum reliability and the high security with low cost.

Wireless Home and Industrial Automation Security System Using GSM [2] presents mobile controlled user friendly and low cost home and industrial automation and security systems. A simple system to improve the standards is developed. It is a real-time monitor able and remote controlled system developed with simple hardware which simplifies the possibility of error free security system. The main control program is developed by using embedded C language and converted to exe file by using Keil package. This program includes interaction between all hardwares connected in microcontroller and sends appropriate signal to the User through GSM. System..

Security for Industrial Communication Systems [3] presents Information-system security for industrial automation and communication systems has only very recently emerged as a new field in academic and industrial research. The importance of this research field will grow in the near future, because security considerations and mechanisms are increasingly required as a part of standards-based best practices and because enterprises recognize the business case

ISSN: 2277 – 9043 International Journal of Advanced Research in Computer Science and Electronics Engineering (IJARCSEE) Volume 8, Issue 8, August 2019 A. Power Supply Circuit for protecting industrial plants against electronic

attacks.

GSM Based Industrial Security System [4] paper presentation the gas detection and alerting system will be done through SMS. The fire extinguisher circuit is also known as automatic fire sprayed on fire detection pump. When fire extinguishes the pump will off. Automatic lights on-off system also installed.

The review on a home and industrial automation by Zigbee Based Wireless Remote Controller [5] is presented. It deals with remote controller scheme to control all appliances in the home network it uses Zigbee protocol and infrared remote controller technology. It is less cost and high flexible.

III. **OVERVIEW** OF AN PROPOSED SYSTEM

This section describes about overview of the proposed system. The below Fig.1 Shows the block diagram of The Security Integrated System Based on Wireless Access Protocol for Industrial Applications with SMS Alert System using GSM Modem. It contains AT89S52 microcontroller, 16X2 LCD display, MAX232, different sensors, EEPROM, GSM modem, Keypad, Power supply circuits. The design of The Security Integrated System Based on Wireless Access Protocol for Industrial Applications with SMS Alert System is explained as follows.

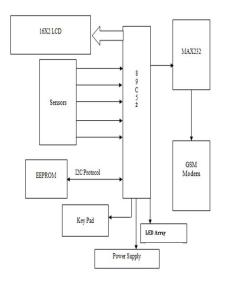


Fig.1 Block diagram of The Security Integrated System Based on Wireless Access Protocol for Industrial Applications with SMS Alert System

The below fig.2 shows Block diagram of power supply circuit. It consists of a step-down transformer, bridge rectifier, filter circuit, regulator. 230V A.C supply is step down to 12v A.C supply by using the Step down transformer is shown in the below figure. The output from the transformer is connected to the rectifier. It converts A.C. into pulsating D.C. In this power supply circuit, a bridge rectifier is used because of its merits like good stability and full wave rectification. Capacitive filter is used here. It removes ripples from the output of rectifier and smoothens the D.C. Output. This D.C output is not in constant nature. So, for that purpose here we are using 7805 regulator. It produces constant DC voltage as output. In 7805, 78 represents positive and 05 represents output voltage. So, 7805 produces +5V DC as output. This +5V DC is given to all blocks of the proposed system.

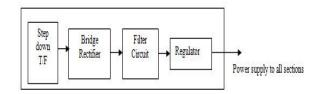


Fig.2 Block diagram of a power supply circuit

B. AT89S52 Microcontroller

Low-power, high-performance CMOS 8-bit microcontroller having 8KB of ISP flash memory. The device uses Microchip high-density, nonvolatile memory technology and is compatible with all the industry-standard 80C51 instruction set and pin out. This microcontroller is suitable for many embedded control applications. The below Fig.3 Shows that pin diagram of an AT89S52 microcontroller. All the sub parts of this proposed system is connected to this microcontroller.

International Journal of Advanced Research in Computer Science and Electronics Engineering (IJARCSEE)
Volume 8, Issue 8, August 2019

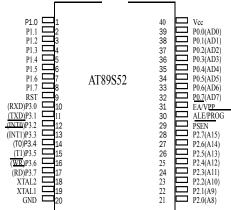
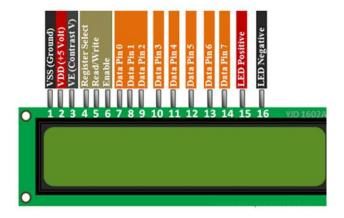


Fig.3 Pin diagram of AT89S52 microcontroller

C. Liquid Crystal Display


LCD modules are vey commonly used in most embedded projects, the reason being its cheap price, availability and programmer friendly. Most of us would have come across these displays in our day to day life, either at PCO's or calculators. 16×2 LCD consists of 16 Columns and 2 Rows. So, it consists of $(16 \times 2=32)$ 32 characters in total and each character was made of 5×8 Pixel Dots.

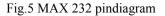




D. MAX 232

The MAX232 is an IC. Which is used to convert microcontroller com port to laptop serial port rs-232. So it is also called as voltage logic converter. The below fig 5. Shows that max232.





E. EEPROM

EEPROM (electrically erasable programmable read-only memory) is used in this system to store user mobile numbers. In this system we can store maximum of 4 numbers by using 4*3 keypad. the below Fig.6 shows EEPROM



Fig.6 EEPROM

F. GSM Module

GSM abbreviation is global system for mobile communication (GSM). Whenever sensor is activated we get SMS through GSM modem. The below fig.7 shows GSM modem

International Journal of Advanced Research in Computer Science and Electronics Engineering (IJARCSEE)
Volume 8, Issue 8, August 2019



Fig.7 GSM Module

G. 4*3 Keypad

In this project a 4×3 matrix keypad is interfaced to the microcontroller, which is a 12key keypad consisting of four rows and three columns. These are connected in such a way that the column lines acts as input to the microcontroller, and the row line as output lines.



Fig.8 4*3 KEYPAD

H. Sensors

The Security Integrated System Based on Wireless Access Protocol for Industrial Applications with SMS Alert System consists of different sensors that are LDR sensor, IR sensor, Vibration Sensor, Panic Switch, Magnetic Sensor. The description about all sensors is explained below.

A.LDR

An LDR is a component that has a (variable) resistance that changes with the light intensity that falls upon it. This allows them to be used in light sensing circuits. The below Fig.10 Shows LDR sensor



Fig.9 LDR Sensor

B. IR sensor

An infrared sensor is an electronic instrument that is used to sense certain characteristics of its surroundings. It does this by either emitting or detecting infrared radiation. Infrared sensors are also capable of measuring the heat being emitted by an object and detecting motion. The below figure shows IR sensor



Fig.10 IR sensor

C.Vibration Sensor

Here we use a ceramic piezoelectric buzzer plate for vibration detection. The below figure shows Vibration sensor

International Journal of Advanced Research in Computer Science and Electronics Engineering (IJARCSEE) Volume 8, Issue 8, August 2019

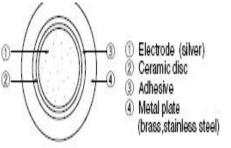


Fig.11 Vibration sensor

D.Panic Switch

A panic alarm is an electronic device designed to assist in alerting somebody in emergency situations where a threat to persons or property exists. A panic alarm is frequently but not always controlled by a concealed panic alarm button. These buttons can be connected to a monitoring center or locally via a silent alarm or an audible bell/siren. The alarm can be used to request emergency assistance from local security, police or emergency services. Some systems can also activate closed-circuit television to record or assess the event. Many panic alarm buttons lock on when pressed, and require a key to reset them.

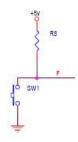
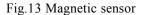


Fig.12 Panic Switch

E.Magnetic Sensor

A magnetic field surrounds an electric current. The field is detectable by its force or interaction on electrical charges, magnets and magnetic products. The strength and direction of a magnetic field can be measured and documented. Fluctuations in that field are sensed and adjustments or changes are made in a machines response, doctor's decisions, the direction the navigational instrument gives or the response of a detection system. The below fig.13 Shows that Magnetic sensor





IV. WORKING OF THE PROPOSED SYSTEM

The Security Integrated System Based on Wireless Access Protocol for Industrial Applications with SMS Alert System consists of the following sensors

- 1. **LDR Sensor**: it is activated depends upon the light intensity falls upon it.
- 2. IR Sensor: it is used to detect intruder
- 3. Vibration Sensor: Magnetic sensors are used for security such as detection, discrimination and localization of ferromagnetic and conducting objects, navigation, position tracking and antitheft systems
- 4. **Panic Switch**: A panic alarm is an electronic device designed to assist in alerting somebody in emergency situations where a threat to persons or property exists.
- 5. Magnetic Sensor : Magnetic Sensors are used for proximity sensing, positioning, speed detection, and current sensing applications

Before switch ON the system we must ON GSM modem and wait for 30 min. then switch ON the power supply circuit followed by Toggle switch. Toggle switch is used to store the mobile numbers into the EEPROM. In this system we can store maximum of 4 numbers by using 4*3 Keypad. All are connected to AT89S52 microcontroller. Depending upon the situations explained above for sensors it will activate. Once sensor is activated we get sound through buzzer. And we will also get SMS to our mobile numbers regarding sensors action by using GSM modem

International Journal of Advanced Research in Computer Science and Electronics Engineering (IJARCSEE) Volume 8, Issue 8, August 2019

V.RESULTS OF THE PROPOSED SYSTEM.

This section describes about final results of the Security Integrated System Based on Wireless Access Protocol for Industrial Applications with SMS Alert System. The below fig.14 Shows final result of The Security Integrated System Based on Wireless Access Protocol for Industrial Applications with SMS Alert System



Fig.14 Final result of The Security Integrated System Based on Wireless Access Protocol for Industrial Applications with SMS Alert System

VI. CONCLUSION

The Security Integrated System Based on Wireless Access Protocol for Industrial Applications with SMS Alert System proves that whatever the sensor is activated we will be getting the acknowledgement from GSM modem to our mobile numbers which are stored in EEPROM and GSM network operators have roaming facilities, user can often continue to use their mobile phones when they travel to other countries.

REFERENCES

[1] M.Sravan Kumar, M.Mounika, L.Ramya Pavani, E.Ranadeep, B.Siddhartha K.B.V.S.R.Subramanyam GSM BASED INDUSTRIAL SECURITY SYSTEM, IJCESR\ ISSN (PRINT): 2393-8374, (ONLINE): 2394-0697, VOLUME-2, ISSUE-5, 2015

[2] R.Anandan , Mr.B.Karthik , Dr.T.V.U.Kiran Kumar WIRELESS HOME AND INDUSTRIAL AUTOMATION SECURITY SYSTEM USING GSM, Volume 4, No. 4, April 2013 Journal of Global Research in Computer Science

[3] DACFEY DZUNG, MARTIN NAEDELE, THOMAS P. VON HOFF, AND MARIO CREVATIN, Security for Industrial Communication Systems, IEEE, VOL. 93, NO. 6, JUNE 2005 [4] Ms. Kashmira Thul, Ms. Priti Dhote, Ms. Ashwini Chakole, Mr. Samir Raipurkar, Prof.(Mrs.) A.H. Charkhawala, GSM Based Industrial Security System, International Journal of Innovations in Engineering and Science, Vol. 2, No.4, 2017

[5] Minal Nikose, Pratibha Mishra, Avinash Agrawal, A Review On Industrial Automation By Zigbee Based Wireless Remote Controller, INTERNATIONAL JOURNAL OF SCIENTIFIC & TECHNOLOGY RESEARCH VOLUME 3, ISSUE 4, APRIL 2014/ISSN 2277-8616

BIOGRAPHIES



VIDADALA SRIJA working as an assistant professor in St.Martin's Engineering college, dhullapally, Secunderabad. I am having 3.5 years of teaching experience. I received B.Tech degree in Electronics and

Communication Engineering from SMITW College, JNTU Kakinada University in 2013 and M.Tech degree in VLSI&ES from SMITW college, JNTU Kakinada university in 2015. I taught Core subjects. My areas of interest are embedded systems, Communications.